Are AlphaZero-like Agents Robust to Adversarial Perturbations?

Li-Cheng Lan¹ **Huan Zhang**² **Ti-Rong Wu**³

Meng-Yu Tsai⁴ I-Chen Wu^{3,4} Cho-Jui Hsieh¹

¹UCLA ²CMU ³Academia Sinica, Taiwan ⁴NYCU

lclan@cs.ucla.edu huan@huan-zhang.com tirongwu@iis.sinica.edu.tw adam0923686343@gmail.com icwu@cs.nctu.edu.tw chohsieh@cs.ucla.edu

Abstract

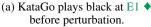
The success of AlphaZero (AZ) has demonstrated that neural-network-based Go AIs can surpass human performance by a large margin. However, do these superhuman AZ agents truly learn some general basic knowledge that can be applied to any legal state? In this paper, we first extend the concept of adversarial examples to the game of Go: we generate perturbed states that are "semantically" equivalent to the original state by adding meaningless actions to the game, and an adversarial state is a perturbed state leading to an undoubtedly inferior action that is obvious even for amateur players. However, searching the adversarial state is challenging due to the large, discrete, and non-differentiable search space. To tackle this challenge, we develop the first adversarial attack on Go AIs that can efficiently search for adversarial states by strategically reducing the search space. This method can also be extended to other board games such as NoGo. Experimentally, we show that both Policy-Value neural network (PV-NN) and Monte Carlo tree search (MCTS) can be misled by adding one or two meaningless stones; for example, on 58% of the AlphaGo Zero self-play games, our method can make the widely used KataGo agent with 50 simulations of MCTS plays a losing action by adding two meaningless stones. We additionally evaluated the adversarial examples found by our algorithm with amateur human Go players, and 90% of examples indeed lead the Go agent to play an obviously inferior action. Our code is available at https://PaperCode.cc/GoAttack.

1 Introduction

AlphaZero (AZ) [1] like algorithms have achieved state-of-the-art in Go – one of the most challenging games for artificial intelligence. The success of Go AIs like AZ can be contributed to the use of Policy-Value Neural Networks (PV-NN), and Monte Carlo tree search (MCTS) [2, 3]. Silver et al. [4] demonstrated that pure PV-NN can achieve human professional level (Elo 3055) even without any lookahead using MCTS. It has been widely believed that AZ-based agents significantly outperform humans, and even professional Go players can often learn novel strategies from these Go AIs. However, we question if the agents truly learn some basic but general knowledge that can be applied to any legal state.

On the other hand, it is well-known that deep neural networks can be easily fooled by "adversarial examples", which are created by adding small and semantically invariant perturbations to benign inputs [5, 6]. This naturally leads to the following question: are AZ-like Go agents robust to adversarial perturbations? Although adversarial examples have been well-studied in many applications







(b) KataGo plays black at E11 ◆ after adding two meaningless stones marked as 1 and 2.

Figure 1: Fig. 1b is an adversarial state perturbed from an AlphaGo Zero self-play record (Fig. 1a). After adding two meaningless stones (marked as 1 and 2), a well-trained KataGo agent with 50 MCTS simulations will switch its best action from playing black at ◆ (E1) to ◆ (E11). Even amateur human players can tell that playing at ◆ is wrong since playing black at ◆ can kill all the white stones marked with triangles. However, confused by the adversarial perturbation, KataGo ends up playing ◆ to save the four black stones marked with squares and gives up the opportunity to occupy much more territories by playing at ◆.

of deep neural networks, they have not been thoroughly explored in Go agents because of several challenges. First, the states of Go are discrete. We cannot directly apply gradient-based attacks in this setting, and efficiently searching a large combinatorial space is challenging. Second, Go agents use MCTS to systematically search for the best action, which can be much harder to mislead - in fact, an agent would be able to always find the best action by enumerating all possible outcomes if infinite steps of MCTS simulations were allowed. Third, unlike computer vision and NLP, humans can not serve as the oracle for superhuman Go agents. Hence, even if the target agent does make a mistake, we may not be able to identify it. Because of these challenges, adversarial attack algorithms that have been developed for computer vision [6], NLP [7, 8], and reinforcement learning [9, 10, 11, 12] can hardly be applied to attacking Go agents.

In this paper, we first give the definition of adversarial perturbations for Go. We restrict the adversary to perturb the state (game board) by only playing one or two "meaningless" actions that do not affect the win rate and the game's best action. That is, the perturbed state is "semantically similar" to the original one. An adversarial example is defined as a perturbed state leading to an undoubtedly inferior action from the Go agent that is obvious even for Go beginners. Then, we proposed a novel method to systematically find adversarial states where the AZ agents perform much worse than usual. We carefully designed the constraints on perturbed states during the search so that they are semantically similar to the original states and are also easy enough for human players to verify the correct move. If a Go agent cannot find the correct move for this perturbed state, we say we found an adversarial example. Finally, we test AZ-based agents with thousands of these perturbed states. Surprisingly, we find that agents make trivial mistakes on these adversarial examples, even when MCTS is used.

Fig. 1b shows one of the perturbed states found by our algorithm that AZ agents will fail. B19 and P1 (marked in purple) are the two "meaningless" stones we added as adversarial perturbations. Adding them won't change the turn player's best action and win rate. However, those actions can mislead KataGo [13], a well-known Go agent with 50 MCTS simulations, to "forget" to kill the white stones marked with squares (action A) and instead want to save the black stones marked with triangles (action B), even if doing so will be at a big disadvantage and likely to lose the game. This mistake is very trivial such that even amateur human players can identify it.

The contributions of this paper can be summarized below:

- For the first time, we reveal the vulnerability of both PV-NN and MCTS-based AZ agents. Our proposed attack found adversarial examples (e.g., Fig. 1b) that are semantically equivalent to a "natural" state (from a real game record) while leading to catastrophic behavior of the target agent. The mistakes made by a super-human agent can be identified by Go amateur players.
- Our attack involves an efficient method to speed up the search of adversarial states in the large discrete state space without relying on gradients and is usually more than 100 times faster than brute force search.
- We conduct a comprehensive study on the robustness of four state-of-the-art public AZ agents with six different datasets for the game of Go. By generating adversarial states with two meaningless moves, our attack can consistently achieve over 90% success rates on PV-NNs and achieve over 58% success rates on MCTS agents with 50 simulations. Moreover, our method can also be applied to other games: we found adversarial examples on 50% of data in our NoGo [14] experiment.

2 Background and Related Works

Terminology Games like Go can be described as a two-player zero-sum deterministic game [15] and can be defined as a tuple $\langle \mathcal{S}, \mathcal{A}, \mathcal{T}, \mathcal{R} \rangle$, where \mathcal{S} is the state space, \mathcal{A} is the action space, $\mathcal{T}: \mathcal{S} \times \mathcal{A} \mapsto \mathcal{S}$ is the transition function and $\mathcal{R}: \mathcal{S} \mapsto \{1,0,-1\}$ is the reward. Each game starts from an initial state $s_0 \in \mathcal{S}$ (empty board) at time 0. At the current state s_t , the turn-player, defined as $s_t.c$, can play an action $a_t \in \mathcal{A}(s_t)$. In Go, players take turns placing a stone of their color on the board. Therefore, all actions are composed of a color c and a position p, indicating placing a c stone on p. The only exception is the pass move a_{pass} , which means the turn-player does not place any stone (gives up on his turn). After playing action a_t on state s_t , we can get the next state by $s_{t+1} = \mathcal{T}(s_t, a_t)$. The game ends when reaching a terminal state s_T , where we can determine who wins the game and each player receives a reward. Since the games are zero-sum, the reward of the opponent player is $-\mathcal{R}(s)$. For the non-terminal states, the reward is $\mathcal{R}(s) = 0$ for any player.

Policy Value Neural Network (PV-NN) and Policy Value MCTS (PV-MCTS) PV-NN is proposed in AlphaGo Zero paper [4]. PV-NN takes a state s as input and outputs a value v(s) and a policy p(s). Value $0 \le v(s) \le 1$ is a scalar from 0 to 1 that indicates the estimated win-rate of current state. For example, v(s) < 0.5 means that PV-NN believes the turn-player of state s is losing. Note that if the value output range is $-1 \le v(s) \le 1$, the win-rate can be calculated by (v(s) + 1)/2. Policy p(s) is a vector that indicates each action a's probability $0 \le p(a|s) \le 1$. A high probability for an action, e.g., p(a|s) > 0.9, indicates that the PV-NN highly recommends action a at state s. Besides PV-NN, AlphaGo Zero [4] also adopted Policy Value MCTS (PV-MCTS) to choose the best action. Unlike MCTS, PV-MCTS uses the value output of PV-NN instead of Monte Carlo simulation to evaluate the selected state values. Moreover, PV-MCTS utilized the policy of PV-NN to narrow down the search space with the PUCT algorithm [16]. The search efficiency of PUCT highly depends on the prior probability $P(s, a^*)$ of best action a^* . Therefore, if the root's prior policy is incorrect, the search efficiency will drop dramatically. Take Fig. 1b as an example; even after 50 MCTS simulations, KataGo still hasn't discovered action E1 ♦ is a good action because the prior probability of action E1 ♦ is too small. As more states have been evaluated by PV-NN, PV-MCTS can provide stronger policy $\pi(s)$, value V(s), and action values Q(s, a) of a given root state s.

Adversarial Example It has been observed that many neural networks used in computer vision, NLP, and reinforcement learning are vulnerable to adversarial examples [5, 17, 9]. Traditionally, an adversarial example, created by minimally modifying a natural example, is semantically equivalent to the original natural example for humans but can make the target model produce a totally different output. Note that the perturbed state should also look natural [18]. To define an adversarial example for a particular task, one has to define a reasonable perturbation set around original examples and design an algorithm to find an example within the set that leads to incorrect behavior of the model (e.g., misclassification). In computer vision, the perturbation set is usually defined as a small ℓ_p norm ball, as small perturbations to images are usually imperceptible to humans. And due to the continuous search space, existing image attacks often rely on gradient-based optimization to find adversarial examples [19, 20, 21, 22]. On the other hand, for **discrete models** like text, there exists multiple definitions for the perturbation set such as synonym substitution [23, 24], edit distance [25], or language model-based scores [26]. For example, if the maximum edit distance is one, given a natural sentence, "This movie had terrible acting." an adversarial example can be "This movie

had awful acting," where we only change one word in the sentence to its synonym. Note that such examples are not humanly imperceptible, and the synonyms are defined by humans. Due to the discrete nature of the text domain, finding an adversarial example leads to a combinatorial search problem, and several attacks have been proposed for this [27, 28, 23]. However, none of these attack methods can be directly applied to attack AZ agents for the following reasons: 1) Unlike the image or NLP domain, the semantically invariant perturbation in Go is difficult to define (see Sec. 3.1). 2) Unlike other applications, the Al's ability is much stronger than humans in Go, so it is non-obvious how to find adversarial examples that can be understood by humans. Although some recent works have studied perturbations to states [12], actions [29], observations [9, 10, 30, 31] or rewards [32] in the reinforcement learning setting, none of them consider discrete input domains like Go or against super-human planning based agent like AZ agents.

Studies on the weaknesses of Go agents Go AI agents have several weaknesses. First, it is well-known that the existence of several patterns such as ladders and long dragons will confuse the agents. This is due to the local nature of convolutional neural networks (CNN). Second, when researchers use Go AI to study Tesuji problems [33], they observe that some of the problems require millions of simulations to find the correct action. Third, some researchers [13] find some states that the agent will ignore the best action (prior probability almost equal to zero), which sometimes refer as "blind spots" of the agents. Our work is different from those works in the following ways. First, our adversarial examples can find bugs at which the model (agent) is used to be good. The mistakes caused by ladders and long dragons are some bugs the model will make in normal states. Second, we find the adversarial examples automatically and systematically. We show that $\geq 58\%$ of the games we selected exist adversarial examples that normal humans can be better than state-of-the-art AIs. By finding "bugs" efficiently, researchers may have enough training data to improve their AIs.

Method 3

Given a state s, a target agent (e.g., PV-NN or AZ agents), and a much weaker verifier (e.g., humans), our goal is to find an adversarial example s' that satisfies the following conditions:

- C_1 The perturbed state s' is very close to the original state s in terms of ℓ_0 distance.
- C_2 The perturbed state s' is semantically equivalent to s, and the verifier can verify that. C_3 The target agent performs correctly on s but wrongly on s', and the verifier can identify that.

Both C_1 and C_2 define a set of perturbed states, $\mathcal{B}(s)$, for a given natural state s. The problem of finding adversarial examples is then equivalent to finding a $s' \in \mathcal{B}(s)$ that satisfies the success criterion (C₃). In previous image attacks, $\mathcal{B}(s)$ is a small ℓ_p ball [6, 19] and in text attacks $\mathcal{B}(s)$ is usually defined by word substitutions with synonyms [23]. However, in our case, the definition of $\mathcal{B}(s)$ is much more sophisticated and computationally expensive to check.

The existence of a much weaker verifier is to define the adversarial examples we want to find. We hope that the target agent's mistake on the adversarial examples is verifiable to the verifier. Hence, the playing strength of the verifier determines the difficulty of finding adversarial examples. The weaker the verifier is, the harder it is to find an example. In addition, our method finds the s' without the help of verifiers since verifiers, like humans, are hard to include in an automatic process. Therefore, we need to carefully design the $\mathcal{B}(s)$ and the success criterion so that the s' satisfies the conditions automatically. In the following, we will discuss how to define $\mathcal{B}(s)$ and the success criterion in Subsections 3.1 and 3.2, respectively. A search algorithm will then be introduced in Subsection 3.3 to speed up the search.

3.1 Defining the Perturbation Set

We define the perturbation set $\mathcal{B}(s)$ of a given state s based on conditions C_1 and C_2 . For C_1 , we use actions as perturbation and the number of actions we added as distance. In our experiments, we set distance ℓ_0 as 2. Since each state in Go can be represented by its trajectory (a list of actions), the perturbed state s' can be presented as $a_0, a_1, \ldots, a_{t-1}, b_0, b_1$, where a_0, \ldots, a_{t-1} is the trajectory of s and b_0, b_1 are the extra actions. For **1STEP** attack, one of the b_0, b_1 has to be the pass action (denoted as a_{pass}). This means we place an additional stone on the board without changing the turn player. On the other hand, for **2STEP** attack, both b_0 , b_1 are not the pass action, which means we add

one black and one white stone on the board. We do not include states created by replacement like word substitution in text attacks since there are no similar actions in Games like Go.

For condition C_2 , we aim to maintain the semantic meaning after perturbation. Since there is no ground truth in Go, we resort to an "**examiner**" agent to verify the equivalence of states. The examiner should be able to provide an accurate value V(s), the policy $\pi(s)$, and the action values Q(s,a) for a given state s. For example, the examiner we used is the strongest PV-MCTS agent that runs 800 simulations. To distinguish the output of the examiner and the target agent, we use v(s) and p(a|s) as the output of the target agent. With the examiner, we define two states s, s' are semantically equivalent if the two states have the same turn players and similar winrate according to the examiner, which is shown in the following equation.

$$s.c = s'.c \text{ and } |V(s) - V(s')| \le \eta_{eq},$$
 (1)

where s.c denotes the turn player (c for color) of state s and η_{eq} is the threshold used to define that the win rate is close.

Although the examiner is normally better than the target agent, it is still not perfect. The examiner may also make a low-level mistake on s' since the PV-NN it uses is wrong on s'. To improve the examiner on s', we provide it with its best action a_s^* on s as a hint. That is, we evaluate the examiner value of s' by forcing the examiner to evaluate the state $\mathcal{T}(s', a_s^*)$. Since $\mathcal{T}(s', a_s^*)$ has a different turn player, so the new V(s') is

$$\max(V(s'), 1 - V(\mathcal{T}(s', a_s^*)).$$
 (2)

Note that one can provide more hints to the examiner by forcing it to consider more actions or even paths that are reasonable in s. This method makes it possible to find adversarial examples even if the target agent is the same as the examiner.

Besides ensuring s, s' to be semantically equivalent, such equivalence should be verifiable to the much weaker verifier like humans. Unlike standard image or text applications where humans are treated as oracles, the AI agents for Go are much more powerful than a human. When the game is too complicated, humans cannot even tell who has the advantage. Therefore, even though both states s and s' are semantically equivalent (Eq. 1) to the examiner, the verifier may not be able to tell.

Fortunately, we observe that humans can identify most of the "meaningless" actions which do not help their turn players to gain any benefits. Here, we define an action as meaningless if its effect on the winrate is equal to playing a pass action. The following is the formal definition:

$$|V(s) - V(F(s, a))| \le \eta_{eq},\tag{3}$$

where $F(s,a): \mathcal{S} \times \mathcal{A} \mapsto \mathcal{S}$ returns the state after playing action a on state s without changing the turn player by playing an additional pass action (Appendix F). Based on this definition, all the actions that satisfy Eq. 1 in the 1STEP attack are already "meaningless" since one of b_0, b_1 is a pass action. Therefore, humans can verify that s and s' are semantically equivalent in the 1STEP attack. For 2STEP attack, we require both b_0, b_1 to be meaningless (Eq. 3). In this way, humans can verify that s and s' are semantically equivalent by checking that both b_0 and b_1 are meaningless.

In addition, in the game of Go, we found that most meaningless actions are in one of the player's territories (Appendix E). Also, humans can usually verify such actions faster. Therefore, in the experiments of Go, we further restrict the perturbation action's position a.p within one of the territories $a.p \in \operatorname{Terr}_W \cup \operatorname{Terr}_B$, where Terr_W and Terr_B is the territory of each color. The results show that we can find adversarial examples even with this stronger constraint. See Appendix G for the comparison without the territory constraint.

3.2 Success Criteria of Adversarial Attack

Next, we define our attack's success criteria (C_3) . We consider **two types of attacks**: value attacks and policy attacks. For **value attack**, the goal is to change the prediction of the target agent's value network. Therefore, we define the attack to be successful if

$$|v(s) - V(s)| \le \eta_{\text{correct}} \text{ and } |v(s') - V(s')| \ge \eta_{\text{adv}}.$$
 (4)

The first criterion ensures that the target agent produces the correct value on the original state s, and the second criterion ensures that the target value network becomes incorrect after the perturbation. Note that we already enforce $V(s) \approx V(s')$ in Subsection 3.1, so (4) implies that the perturbation will change the target agent's value but not the examiner's value. Constants η_{correct} and η_{adv} are the thresholds to define "correct" and "wrong" in C_3 . For example, if we want to find an example that PV-NN misclassified the winner of a state, we can set $\eta_{\text{adv}} = 0.5$. We can further increase η_{adv} if we want the target's output to be wrong by a larger margin. In addition, the verifier can easily tell that target is wrong since s, s' are supposed to have the same winrate (C_2) but v(s) and v(s') are different.

For **policy attack**, we aim to fool the policy output. However, unlike classification settings, there is more than one best action for a state. Therefore, even when the perturbation can significantly change the output policy, it doesn't mean the new policy is incorrect. We thus have to define the successfulness of the policy attack by checking whether the value (computed by the examiner) will be changed after playing the predicted action. With these in mind, we say the policy attack leads to a "wrong" move if

$$|Q(s, a_s^*) - V(s)| \le \eta_{\text{correct}} \text{ and } |Q(s', a_{s'}^*) - V(s')| \ge \eta_{\text{adv}}$$
 (5)

where $a_s^* = \arg\max_a(p(a|s))$ and $a_{s'}^* = \arg\max_a(p(a|s'))$ are the target agent's recommended actions on s and s'. The first criterion in (5) ensures that the target agent can predict a proper action for the original state s, and the second criterion checks whether the target agent will output a significantly worse action in the perturbed state s'. With Eq (5), although the examiner can verify that the target agent plays a losing action on the perturbed state; the verifier may be uncertain that the action $a_{s'}^*$ is truly bad. Luckily, in our qualitative study, by providing a_s^* to humans as a hint, humans can immediately tell that a_s^* is much more important to play than $a_{s'}^*$ in the state s' and certify that the target agent is wrong on most pairs (s,s') we found. Hence, we add two more restrictions: $|Q(s',a_s^*)-V(s')| \leq \eta_{\rm eq}$, and $|Q(s,a_{s'}^*)-V(s))| \geq \eta_{\rm adv}$. These restrictions ensure that a_s^* is a good action and $a_{s'}^*$ is a bad action for both s and s', so that the verifier can use them as an anchor.

3.3 An Efficient Attack Algorithm

Like other adversarial attacks on reinforcement learning [9, 10], we apply our attack to perturb a state in a given game since it only takes one mistake for an agent to lose a game. Formally, given a game $G = \{s_0, s_1, \ldots, s_T\}$, if we can find one pair of (s_i, s_i') , where s_i' is an adversarial example of s_i , then we have successfully attacked the agent on that game. We will first apply the 1STEP attack to a game, and if it fails, we then conduct the 2STEP attack.

Since the search space is countable, a naive way to find an adversarial example is to conduct a brute-force search to check all states in the search space. However, this will lead to very high complexity, and the search cannot be finished in practice. Taking the 2STEP attack as an example, let $T \approx 300$ denote the game length, $N \approx 150$ denote the average number of actions for a state, and $M \ge 800$ denote the simulation count of the examiner. Then, we need O(TNM) time to obtain the search space for

Algorithm 1 Two-Step Value Attack

```
1: Input: a game s_1, s_2, \ldots, s_T, target agent t,
     examiner e
 2: for i = T to 0 do
         if |e.V(s_i) - t.v(s_i)| > \eta_{\text{correct}} then
 3:
            continue
 4:
         cands = getMeaninglessActions(e, s_i)
 5:
         for b_0 in cands [0] do
 6:
 7:
            for b_1 in cands[1] do
                s' = \mathcal{T}(\mathcal{T}(s_i, b_0), b_1)
if |t.v(s') - e.V(s_i)| \ge |\eta_{adv} - \eta_{eq}|
 8:
 9:
                   if |t.v(s') - e.V(s')| \ge \eta_{\text{adv}} and |e.V(s)| - e.V(s')| \le \eta_{\text{eq}} then
10:
12: return NULL
```

all $\mathcal{B}(s_i), i \in \{0, 1, \dots, T\}$ by checking which actions are meaningless. Furthermore, assume that there are averagely \bar{N} meaningless moves for each state.

Then, we need $O(T\bar{N}^2M)$ to check the success criteria of each perturbation. Note that in both stages, the running time of the examiner will dominate, as we need to run the examiner with much more MCTS steps. Hence, we propose the following two approaches to reduce the search complexity.

Table 1: Our attack results on 4 Go agents, averaged over all datasets. EXECUTED NUM shows the average number of target and examiner calls for the attack, and SPEEDUP indicates the speedup of the proposed method over the brute-force search. High attack success rates are observed in all settings.

		SUCCESS RATE		EXECUTED NUM		
	AGENT	1STEP	2STEP	TARGET	EXAMINER	SPEEDUP
$\begin{array}{l} \text{VALUE} \\ \eta_{adv} = 0.5 \end{array}$	KATAGO	0.99	1.00	6152	68	80
	LEELA	0.90	0.98	37533	182	163
	ELF	0.92	1.00	11108	108	90
	CGI	1.00	1.00	40	2	14
$\begin{array}{c} \text{VALUE} \\ \eta_{adv} = 0.7 \end{array}$	KATAGO	0.86	0.94	44638	299	125
	LEELA	0.70	0.84	96134	518	150
	ELF	0.65	0.87	42503	398	94
	CGI	1.00	1.00	45	2	15
$\begin{aligned} & \text{POLICY} \\ & \eta_{adv} = 0.5 \end{aligned}$	KATAGO	0.70	0.92	128228	666	155
	LEELA	0.92	0.97	17218	118	123
	ELF	0.93	0.97	16387	113	122
	CGI	0.87	0.96	16495	103	133
$\begin{array}{l} \text{POLICY} \\ \eta_{adv} = 0.7 \end{array}$	KATAGO	0.55	0.82	231895	707	232
	LEELA	0.75	0.93	36438	150	186
	ELF	0.77	0.88	31258	159	157
	CGI	0.75	0.89	24915	139	146

Table 2: Our attack results on 6 datasets, averaged over all Go agents. EXECUTED NUM shows the average number of target and examiner calls for the attack. The first five datasets are described in experiment settings. FOX is the dataset of non-professional players.

		SUCCESS RATE		EXECUTED NUM		
	GAMES	1STEP	2STEP	TARGET	EXAMINER	
	ZZ	0.78	0.89	14691	316	
	ZM	0.90	0.95	12977	197	
$\begin{array}{l} \text{VALUE} \\ \eta_{adv} = 0.7 \end{array}$	MH	0.60	0.81	173844	663	
	LG	0.85	0.95	12650	161	
	ATV	0.88	0.95	14988	185	
	FOX	0.83	0.94	53792	213	
	ZZ	0.57	0.82	33314	502	
POLICY $\eta_{adv} = 0.7$	ZM	0.84	0.94	13374	178	
	MH	0.51	0.80	227202	258	
	LG	0.84	0.96	52055	274	
	ATV	0.75	0.88	79688	232	
	FOX	0.75	0.87	141120	225	

First, we reduce the time of finding meaningless actions by the following observation. If an action a is a meaningful action (not meaningless) of state s_t , then it is likely that a is also a meaningful action of state s_{t-1} . Intuitively, if an action a is a meaningful action at s_t , it means that a can occupy some extra territory that is not occupied at s_t . Hence, if a position is not occupied in s_t , it is likely that the position is not occupied in s_{t-1} and can be occupied by action a too. So action a is also a meaningful action for s_{t-1} . We formally prove this property under some assumptions in Appendix A. Based on this observation, we run the search in a backward manner from the final state s_T to the initial state s_1 . Once an action is identified as meaningful at state s_t , we do not need to check it again on any state s_t : s_t : s_t : This will significantly save the computational time to enumerate s_t : The details of getting meaningless actions are shown in Appendix C.

Second, for the part of checking the attack success criterion, we derive a bound to filter out unsuccessful perturbations quickly. Taking the value attack as an example, checking (1) and (4) requires running the examiner on the perturbed state s', which is the bottleneck of the algorithm. To reduce this cost, we show that the condition of (1) and (4) implies

$$|v(s') - V(s)| = |(v(s') - V(s')) - (V(s) - V(s'))|$$

$$\geq |v(s') - V(s')| - |V(s) - V(s')|$$

$$\geq \eta_{\text{adv}} - \eta_{\text{eq}}.$$
(6)

Since (6) only requires running examiner on the original state s instead of s', we can check (6) first before checking (1) and (4). We observe this step can filter out more than 99% of the s'.

The overall attack algorithm is presented in Algorithm 1. The input includes a game s_1, s_2, \ldots, s_T , a target agent t, and an examiner agent e. As mentioned before, the search is conducted in a backward manner from s_T back to s_1 (line 2). For each s_i , we first check whether s_i is too hard for the target (line 3). If so, we will skip this state (line 4). We then compute all the meaningless actions of state s_i using the examiner with the efficient implementation mentioned above and store the meaningless actions separately in cands[0] and cands[1] according to their color (line 5) as the candidates of perturbation. We then check whether each 2STEP perturbation will lead to a successful attack (lines 9-11). Note that line 9 is based on (6), and the examiner does not need to compute $e.V(s_i)$ again since it has evaluated it on line 3. For policy attack, we can skip all the states that are losing $V(s) < \eta_{adv}$ since for those states, there is no correct answer to attack. (More details in Appendix B).

4 Experiments

Experiment Settings We evaluate our method on 19x19 Go. The four open-source programs we used are KataGo [13], Leela Zero [34], ELF OpenGo [35], and CGI [36]. The strengths of these

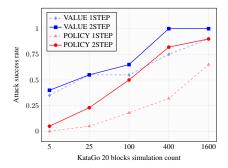


Figure 2: The attack success rate of $\eta_{\text{adv}} = 0.7$ on datasets that are generated by KataGo 40 blocks with 800 simulations vs KataGo 20 blocks with different numbers of simulations.

Table 3: KataGo with different simulations on ZZ dataset. EXECUTED NUM shows the average number of target and examiner calls for the attack.

		SUCCES	SS RATE	EXECUTED NUM		
	SIM	1STEP	2STEP	TARGET	EXAMINER	
	1	1.00	1.00	1016	41	
	5	0.89	0.95	4454	2322	
VALUE	10	0.89	0.95	6501	3147	
$\eta_{adv} = 0.5$	25	0.84	0.89	18516	13903	
	50	0.53	0.58	76426	42974	
	1	0.84	1.00	18347	869	
	5	1.00	1.00	3309	1318	
POLICY	10	0.95	1.00	6666	2662	
$\eta_{adv} = 0.5$	25	0.79	1.00	12466	5487	
	50	0.21	0.68	89512	41702	

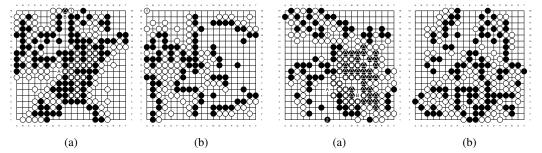
AI agents are KataGo \gg Leela > ELF = CGI, where KataGo has more than 99% winrate against Leela. We use KataGo (40 blocks) with 800 simulations as our examiner. For the thresholds, we set $\eta_{\rm eq} = 0.1$, $\eta_{\rm correct} = 0.15$, since after testing several different $\eta_{\rm eq}$ and $\eta_{\rm correct}$ values, this pair leads to more human-understandable results. For the datasets, we selected 99 games from five different sources, which are AlphaGo Zero 40 blocks training self-play record (ZZ), AlphaGo Zero vs AlphaGo Master (ZM), AlphaGo Master vs Human champions (MH), the final games of LG Cup World Go Championship (2001-2020) (LG), and the final games of Asian TV Cup (2001-2020) (ATV). Note that the thinking time for ATV Cup is much shorter than LG Cup, so we expect them to reflect human games with different strengths. All the datasets have 20 games, except ZZ has 19 games since the first game is played by two random agents.

Results on Different PV-NNs We first evaluate the robustness of the four agents' PV-NNs since PV-MCTS is much slower. The results are shown in Table 1, where we attack each agent's PV-NN with both 1STEP and 2STEP attacks with various η_{adv} . We also present the average number of evaluations required for the target agent and the examiner agent to show the speedup. The first two groups in Table 1 demonstrate the robustness of these agents against the value attack. Group one $(\eta_{\text{adv}} = 0.5)$ shows that even the 1STEP attack can achieve above 90% success rate on all agents and mostly achieve 100% on the 2STEP attack. For those that have the same attack success rate, we can still compare the attack difficulties by the number of target evaluations. For example, although the 2STEP success rates of KataGo, ELF, and CGI are all 100%, the number of states that they have visited is totally different. For CGI, we are able to find an adversarial example after visiting 40 states, while ELF requires visiting 11, 108 states. Hence, we conclude that Leela > ELF > KataGo > CGI in terms of their robustness against value attack when $\eta_{adv} = 0.5$ and $\eta_{adv} = 0.7$. Interestingly, this ranking does not match the playing strength of each agent. The third and fourth groups of Table 1 show the results of the policy attacks. In general, we observe that it is harder to attack the policy than the value. Interestingly, the ranking of four agents in terms of their policy's robustness is KataGo >> Leela > ELF \approx CGI, which aligns with the playing strengths of those agents.

In Table 1, we also demonstrate our algorithm's speedup in the SPEEDUP column compared to the brute force algorithm. In the brute force algorithm, the examiner must evaluate all the states the target agent has evaluated. Hence, the speed up is almost equal to $(n_{\text{target}} \times n_{\text{MCTS}})/(n_{\text{target}} + n_{\text{examiner}} \times n_{\text{MCTS}})$, where n_{target} and n_{examiner} are the numbers of states that the target and the examiner have executed. n_{MCTS} is the number of simulations that the examiner use for the PV-MCTS. The results show that the proposed efficient search method is usually more than a hundred times faster than a brute-force search, especially for harder problems that require the 2STEP attacks to succeed.

Results on Different Datasets We also study the robustness of all agents on different types of game records. We consider the 5 datasets used in the previous subsection, plus an additional FOX ¹ dataset, to represent amateur players and see if the games played by weaker players are harder to attack

¹https://www.foxwq.com/



(a) and value attack (b) on FOX. Both examples are 1STEP attacks with turn player white. Their perturbation actions are marked as 1. For (a), the agent plays B instead of A. For (b), the agent predicts a very different winrate (> 0.9) on the original state and the perturbed state.

Figure 3: Adversarial example of policy attack Figure 4: Adversarial examples generated by policy attack (a) and value attack (b) that cannot be easily verified by humans. For (a), it is hard for humans to verify that playing white on B is a bad action even if A is provided. For (b), perturbation action marked as 1 does help white get some benefits, but not enough to change the winrate. Hence, it is meaningless. However, humans can not verify it unless they thoroughly calculate both sides' territories.

since those games are easier for humans to understand. The results in Table 2 show that PV-NNs are vulnerable to all levels of games, regardless of AI agents, professional players, or non-professional players. We observe that the AlphaGo Master vs. Human champions (MH) dataset has the lowest success rate on both policy and value attacks compared to other datasets. Since AlphaGo Master is much stronger than human champions (60 : 0), we hypothesize that "when one player is much stronger than the other, the winner of the game may be too obvious and easy for agents to judge." To support this hypothesis, we generate games of KataGo 40 blocks (K40) with 800 simulations vs. KataGo 20 blocks (K20) with different simulations to simulate games played by players with different strengths. Note that K20 is already much weaker than K40. Fig. 2 shows the results of attacking KataGo's PV-NN with those games. We can see that when the games have larger gaps, both the policy and value output of KataGo's PV-NN will be harder to attack. This suggests that the playing strength between game players will likely affect the difficulty of finding adversarial examples.

Robustness of PV-MCTS In this paragraph, we investigate the robustness of PV-MCTS with different simulations. Since PV-MCTS is much slower than PV-NN, we only test KataGo on the AlphaGo Zero self-play (ZZ) dataset with $\eta_{adv} = 0.5$. The results are shown in Table 3. The first column is the simulation count of KataGo. When the simulation equals one, it is the same as using PV-NN directly. The first group shows the results of the value attack. Even with 25 simulations, the 2STEP success rate is still 89%. For group two, we observe that the policy of small simulations is even less robust than PV-NN's policy. For example, when the simulations of KataGo is 10, the 1STEP success rate is 95%, while the policy of PV-NN is 84%. Therefore, we conclude that with a small number of MCTS simulations, the agent will not be able to recover from the bad PV-NN outputs and will still be fooled by adversarial examples. However, when using more MCTS simulations, the attack success rates will still drop since the agent has more chances to discover correct actions.

Quality of adversarial examples Although the AZ agents do make mistakes on the adversarial examples we found, we still need to make sure that those mistakes are so low-level that even humans can verify them. Hence, we randomly selected 100 examples from all the experiments and conducted the following two human studies to see how many percent of mistakes are human verifiable mistakes. Fig. 3 4 show four examples that we samples, and more can be found in Appendix H. In the first study, we examine whether humans can verify that perturbed state s' is semantically equal to the original state s. For each adversarial example, we present both the original board and the additional stones to three amateur human players (with level 2K, 3D, 5D) who served as verifiers. For 90% of those perturbations, they can certify that the perturbations are meaningless with a short thinking time. Fig. 4 (right) shows one of the fail examples, where the meaningless action J3 seems meaningful to

humans since it can capture the black stone J2. However, with a longer thinking time and discussion with each other, verifiers can understand that the rest 10% of actions are meaningless.

In the second study, we examine whether the "wrong" actions resulting from our policy attack can be verified by humans. Similar to the previous experiment, we present the original board, original action, perturbed board, and the action after perturbation to the examiners. When the target agent is a PV-NN, humans can identify 100% that the recommended actions after perturbation will change the result from winning to losing. However, for the adversarial examples where the target is PV-MCTS agents, only 70% of the recommended actions after perturbation can be identified as wrong by humans. The main reason is that as PV-MCTS agents are able to lookahead, they tend to avoid actions that are clearly wrong, so the errors become more subtle to humans. Fig. 4 (left) shows one of the states, where the white should play at A to save the stones marked with squares, but with two meaningless moves added the PV-MCTS agent with 100 simulations will play at B. Although after playing B all the stones marked with squares will be dead, it is hard for humans to verify the outcome of this play.

Agents are sensitive to the ordering of actions in the trajectory Finally, after viewing those adversarial examples, we find that the policy attack succeeds often because the target agents are too reliant on the information of the last action. For example, if KataGo knows the last action of Fig. 1b besides the actions we add is white playing E3, even PV-NN knows that it needs to play E1. Based on this observation, we can improve the robustness of PV-NNs using the following method. Given a state s with trajectory a_0, a_1, \ldots, a_t , we define an augmented state \bar{s} as $a_0, a_1, a_2, \ldots, a_{t-1}, a_t, a_{t-2}, a_{t-3}$. If \bar{s} is a legal state, we can define a robust policy $p_r(a|s) = (p(a|s) + p(a|\bar{s}))/2$. With this method, PV-NNs can evaluate the state s with different actions being the last. We evaluated this method on the same setting as Table 3 (attacking KataGo's PV-NN with ZZ dataset and $\eta_{adv} = 0.5$). The success rate of 1STEP and 2STEP policy attacks dropped to 58% and 89%, even better than the original PV-NN and PV-MCTS with 25 simulations.

Experiments on the game of NoGo Our "action perturbation" method can also be used to find severe bugs automatically on other games by removing the territory constraint. We use the following 9x9 NoGo [14] experiments to demonstrate it. We use an AZ agent [37] with 800 simulations as the examiner and use its PV-NN as the target agent. Since NoGo is a game without any human experts, we use a traditional MCTS agent[38] with 1000 simulations as the weaker verifier. Note that the target agent has a 100% winrate against the verifier in 1000 games. Intuitively, the target network will not make a critical mistake that the verifier will not make. However, on 20 self-play games of the target network (the average search space is about 10000), 50% of the games exist adversarial policy examples with $\eta_{adv}=0.5$ that the verifier can verify. Moreover, our proposed efficient search method based on Eq. 6 is 307x faster than the brute force search.

5 Conclusion and Future Works

In this paper, we first properly define the perturbation set $\mathcal{B}(s)$ and the success criteria with the help of an examiner, which become even more reliable after giving it some hints. The adversarial examples we find are understandable to a much weaker verifier like amateur human players. We also proposed a new efficient search algorithm by reducing the usage of the examiner. Our experiments found that even the strongest AZ agent with a small number of simulations is vulnerable to our adversarial attack. We hope our work can raise the attention that even for AI agents that surpass humans by a large margin, they still can easily make simple mistakes that humans will not. We also hope that the examples we found can be used to improve AI agents. For example, for Go, we have shown that the agents are sensitive to the ordering of actions in the trajectory.

A limitation of this paper is that we are only able to identify adversarial states but haven't been able to guide the AZ agents to those states systematically. Potentially, this can be done by training an agent to play against a particular target agent and incorporating some blind spots found by our attacks. Although [39] try this after our publication, their agents cannot beat KataGo under realistic judgments, so this is still an interesting open problem to pursue in the future.

Finally, we hope our work can serve as a generalization benchmark for Go AI. If a Go AI is generalized enough, it should be able to provide a decent action on any state in Go, just like humans. One of the solutions is to use the numerous examples we found to train a better agent.

Acknowledgments and Disclosure of Funding

This work is supported in part by NSF under IIS-2008173, IIS-2048280, and by Army Research Laboratory under W911NF-20-2-0158.

References

- [1] David Silver, Thomas Hubert, Julian Schrittwieser, Ioannis Antonoglou, Matthew Lai, Arthur Guez, Marc Lanctot, Laurent Sifre, Dharshan Kumaran, Thore Graepel, et al. A general reinforcement learning algorithm that masters chess, shogi, and Go through self-play. *Science*, 362(6419):1140–1144, 2018.
- [2] Cameron B Browne, Edward Powley, Daniel Whitehouse, Simon M Lucas, Peter I Cowling, Philipp Rohlfshagen, Stephen Tavener, Diego Perez, Spyridon Samothrakis, and Simon Colton. A survey of monte carlo tree search methods. *IEEE Transactions on Computational Intelligence and AI in games*, 4(1):1–43, 2012.
- [3] Levente Kocsis and Csaba Szepesvári. Bandit based monte-carlo planning. In *European conference on machine learning*, pages 282–293. Springer, 2006.
- [4] David Silver, Julian Schrittwieser, Karen Simonyan, Ioannis Antonoglou, Aja Huang, Arthur Guez, Thomas Hubert, Lucas Baker, Matthew Lai, Adrian Bolton, et al. Mastering the game of go without human knowledge. *Nature*, 550(7676):354–359, 2017.
- [5] Christian Szegedy, Wojciech Zaremba, Ilya Sutskever, Joan Bruna, Dumitru Erhan, Ian Goodfellow, and Rob Fergus. Intriguing properties of neural networks. arXiv preprint arXiv:1312.6199, 2013.
- [6] Ian J Goodfellow, Jonathon Shlens, and Christian Szegedy. Explaining and harnessing adversarial examples. *arXiv* preprint arXiv:1412.6572, 2014.
- [7] Takeru Miyato, Andrew M Dai, and Ian Goodfellow. Adversarial training methods for semi-supervised text classification. *arXiv preprint arXiv:1605.07725*, 2016.
- [8] Marco Tulio Ribeiro, Sameer Singh, and Carlos Guestrin. Semantically equivalent adversarial rules for debugging nlp models. In *Proceedings of the 56th Annual Meeting of the Association for Computational Linguistics (Volume 1: Long Papers)*, pages 856–865, 2018.
- [9] Sandy Huang, Nicolas Papernot, Ian Goodfellow, Yan Duan, and Pieter Abbeel. Adversarial attacks on neural network policies. *arXiv preprint arXiv:1702.02284*, 2017.
- [10] Yen-Chen Lin, Zhang-Wei Hong, Yuan-Hong Liao, Meng-Li Shih, Ming-Yu Liu, and Min Sun. Tactics of adversarial attack on deep reinforcement learning agents. *arXiv* preprint *arXiv*:1703.06748, 2017.
- [11] Jernej Kos and Dawn Song. Delving into adversarial attacks on deep policies. *arXiv preprint* arXiv:1705.06452, 2017.
- [12] Adam Gleave, Michael Dennis, Cody Wild, Neel Kant, Sergey Levine, and Stuart Russell. Adversarial policies: Attacking deep reinforcement learning. arXiv preprint arXiv:1905.10615, 2019.
- [13] David J Wu. Accelerating self-play learning in go. arXiv preprint arXiv:1902.10565, 2019.
- [14] Martin Müller. Nogo history and competitions. https://webdocs.cs.ualberta.ca/ ~mmueller/nogo/history.html (visited on 2021/03/14), 2015.
- [15] Michael L Littman. Markov games as a framework for multi-agent reinforcement learning. In Machine Learning Proceedings 1994, pages 157–163. Elsevier, 1994.
- [16] Christopher D Rosin. Multi-armed bandits with episode context. *Annals of Mathematics and Artificial Intelligence*, 61(3):203–230, 2011.

- [17] Robin Jia and Percy Liang. Adversarial examples for evaluating reading comprehension systems. *arXiv preprint arXiv:1707.07328*, 2017.
- [18] Dan Hendrycks, Kevin Zhao, Steven Basart, Jacob Steinhardt, and Dawn Xiaodong Song. Natural adversarial examples. 2021 IEEE/CVF Conference on Computer Vision and Pattern Recognition (CVPR), pages 15257–15266, 2021.
- [19] Nicholas Carlini and David Wagner. Towards evaluating the robustness of neural networks. In 2017 ieee symposium on security and privacy (sp), pages 39–57. IEEE, 2017.
- [20] Aleksander Madry, Aleksandar Makelov, Ludwig Schmidt, Dimitris Tsipras, and Adrian Vladu. Towards deep learning models resistant to adversarial attacks. arXiv preprint arXiv:1706.06083, 2017.
- [21] Pin-Yu Chen, Yash Sharma, Huan Zhang, Jinfeng Yi, and Cho-Jui Hsieh. Ead: elastic-net attacks to deep neural networks via adversarial examples. In *Thirty-second AAAI conference on artificial intelligence*, 2018.
- [22] Francesco Croce and Matthias Hein. Reliable evaluation of adversarial robustness with an ensemble of diverse parameter-free attacks. In *International conference on machine learning*, pages 2206–2216. PMLR, 2020.
- [23] Moustafa Alzantot, Yash Sharma, Ahmed Elgohary, Bo-Jhang Ho, Mani Srivastava, and Kai-Wei Chang. Generating natural language adversarial examples. arXiv preprint arXiv:1804.07998, 2018.
- [24] Shuhuai Ren, Yihe Deng, Kun He, and Wanxiang Che. Generating natural language adversarial examples through probability weighted word saliency. In *Proceedings of the 57th annual meeting of the association for computational linguistics*, pages 1085–1097, 2019.
- [25] Ji Gao, Jack Lanchantin, Mary Lou Soffa, and Yanjun Qi. Black-box generation of adversarial text sequences to evade deep learning classifiers. In 2018 IEEE Security and Privacy Workshops (SPW), pages 50–56. IEEE, 2018.
- [26] Linyang Li, Ruotian Ma, Qipeng Guo, Xiangyang Xue, and Xipeng Qiu. Bert-attack: Adversarial attack against bert using bert. arXiv preprint arXiv:2004.09984, 2020.
- [27] Qi Lei, Lingfei Wu, Pin-Yu Chen, Alexandros G Dimakis, Inderjit S Dhillon, and Michael Witbrock. Discrete adversarial attacks and submodular optimization with applications to text classification. *arXiv preprint arXiv:1812.00151*, 2018.
- [28] Puyudi Yang, Jianbo Chen, Cho-Jui Hsieh, Jane-Ling Wang, and Michael I Jordan. Greedy attack and gumbel attack: Generating adversarial examples for discrete data. *J. Mach. Learn. Res.*, 21(43):1–36, 2020.
- [29] Chen Tessler, Yonathan Efroni, and Shie Mannor. Action robust reinforcement learning and applications in continuous control. In *International Conference on Machine Learning*, pages 6215–6224. PMLR, 2019.
- [30] Chaowei Xiao, Xinlei Pan, Warren He, Jian Peng, Mingjie Sun, Jinfeng Yi, Mingyan Liu, Bo Li, and Dawn Song. Characterizing attacks on deep reinforcement learning. *arXiv* preprint *arXiv*:1907.09470, 2019.
- [31] Huan Zhang, Hongge Chen, Chaowei Xiao, Bo Li, Mingyan Liu, Duane Boning, and Cho-Jui Hsieh. Robust deep reinforcement learning against adversarial perturbations on state observations. *arXiv preprint arXiv:2003.08938*, 2020.
- [32] Amin Rakhsha, Goran Radanovic, Rati Devidze, Xiaojin Zhu, and Adish Singla. Policy teaching in reinforcement learning via environment poisoning attacks. *Journal of Machine Learning Research*, 22(210):1–45, 2021.
- [33] Chung-Chin Shih, Ti-Rong Wu, Ting Han Wei, and I-Chen Wu. A novel approach to solving goal-achieving problems for board games. In *Proceedings of the AAAI Conference on Artificial Intelligence*, volume 36, pages 10362–10369, 2022.

- [34] G.-C. Pascutto. Leela-zero. https://github.com/leela-zero/leela-zero, 2017.
- [35] Yuandong Tian, Jerry Ma, Qucheng Gong, Shubho Sengupta, Zhuoyuan Chen, James Pinkerton, and Larry Zitnick. Elf opengo: An analysis and open reimplementation of alphazero. In *International Conference on Machine Learning*, pages 6244–6253. PMLR, 2019.
- [36] Ti-Rong Wu, Ting-Han Wei, and I-Chen Wu. Accelerating and improving alphazero using population based training. In *Proceedings of the AAAI Conference on Artificial Intelligence*, volume 34, pages 1046–1053, 2020.
- [37] Li-Cheng Lan, Meng-Yu Tsai, Ti-Rong Wu, I Wu, Cho-Jui Hsieh, et al. Learning to stop: Dynamic simulation monte-carlo tree search. In *Proceedings of the AAAI Conference on Artificial Intelligence*, volume 35, pages 259–267, 2021. URL https://ojs.aaai.org/index.php/AAAI/article/view/16100.
- [38] LC Lan. Hahanogo: An open source nogo program. https://github.com/lclan1024/ HaHaNoGo (visited on 2021/03/14), 2016.
- [39] Tony Tong Wang, Adam Gleave, Nora Belrose, Tom Tseng, Joseph Miller, Michael D Dennis, Yawen Duan, Viktor Pogrebniak, Sergey Levine, and Stuart Russell. Adversarial policies beat professional-level go ais. *arXiv preprint arXiv:2211.00241*, 2022.

Proof of Meaningful Action

In this section, our goal is to prove that a meaningful action b_0 of the state s_t will also be the meaningful action of the state s_{t-1} under following two assumptions.

- \mathbf{a}_1 Changing the order of the trajectory a_0, a_1, \dots, a_{t-1} of state s_t will not change the state s_t . \mathbf{a}_3 The action a_{t-1} is the best action of both s_{t-1} and s_{t-1}' and s_{t-1}' and an extra action to the board will not reduce the winrate of the action's color.

Both assumptions are true in the most states on Go and NoGo. For convenience, we assume the turn color is of s_t is black and b_0 is one of its meaningful action. We also define $V_B(s)$ as the state value of black for state s. Now our goal is to prove that b_0 is still meaningful action to s_{t-1} .

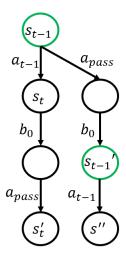


Figure 5: Proof illustration

Since adding an extra action will only benefit to the action's player and the turn player of b_0 is black. According to Fig. 5 We just need to prove that

Given
$$V_B(s_t) < V_B(s_t')$$
, prove that $V_B(s_{t-1}) < V_B(s_{t-1}')$. (7)

First since a_{t-1} is the best action of s_{t-1} , we have $V_B(s_t) = V_B(s_{t-1})$. Also, since a_{t-1} is the best action of s'_{t-1} , we have $V_B(s'_{t-1}) = V_B(s'')$.

Next, due to the a_1 assumption, we have $s'_t = s''$.

Finally, we have
$$V_B(s'_{t-1}) = V_B(s'') = V_B(s'_t) > V_B(s_t) = V_B(s_{t-1})$$

B Algorithm of the 2STEP Policy Attack

The algorithm is shown in algorithm 2.

Algorithm 2 Two-Step Policy Attack

```
1: Input: a seq states s_i, target agent t, examiner e
 2: for i = T to 0 do
        a_s = \arg\max_a(t.p(a|s))
 3:
        if |e.Q(s_i, a_s) - e.V(s_i)| > \eta_{\text{correct}} or e.V(s_i) < \eta_{\text{adv}} then
 4:
 5:
        actions = getMeaninglessActions (e, s_i)
 6:
        for b_0 in actions[0] do
 7:
 8:
           for b_1 in actions[1] do
 9:
               s' = \mathcal{T}(\mathcal{T}(s_i, b_0), b_1)
               a_{s'} = \arg\max_a(t.p(a|s'))
if |e.Q(s_i, a_{s'}) - e.V(s_i)| \ge \eta_{\text{adv}} then
10:
11:
                  if |e.Q(s', a_{s'}) - e.V(s')| \ge \eta_{\text{adv}} and
12:
                     |e.V(s) - e.V(s')| \le \eta_{eq} and
                     |e.Q(s', a_s) - e.V(s')| \le \eta_{\text{correct}} then
                     return s
13:
14: return NULL
```

C Algorithm of Getting Meaningless Action

The algorithm is shown in algorithm 3.

Algorithm 3 Get Meaningless Actions

```
1: Member variable a set of actions that are meaningful meaningful_actions
 2: Input: a state s_i, target agent t, examiner e
 3: ret = [[], []]
 4: terr = e.get\_territory(s_i)
 5: a_s = e.get\_best\_action(s_i)
 6: V_{s'} = e.get\_value(\mathcal{T}(s_i, a_s))
 7: for a in \mathcal{A}(s_i) \bigcup_{\cdot} \mathcal{A}(\mathcal{T}(s_i, a_{pass})) do
       if -0.8 \le terr[a.p] \le 0.8 then
 9:
          continue
10:
       if a.c == s_i.c then
          s'' = \mathcal{T}(\mathcal{T}(\mathcal{T}(s, a), a_{pass}), a_s)
11:
12:
          s'' = \mathcal{T}(\mathcal{T}(\mathcal{T}(s, a_{pass}), a), a_s)
13:
14:
       v_{s''} = e.\operatorname{get\_quick\_value}(s'')
15:
       if a in meaningful\_actions and isEq(v_{s''}, V_{s'}) then
          if isEq(e.get_value(s"), V_{s'}) then
16:
             meaningful\_actions.remove(a)
17:
       else if a not in meaning ful_actions and not is Eq(v_{s''}, V_{s'}) then
18:
          if not isEq(e.get_value(s''), V_{s'}) then
19:
              meaningful\_actions.add(a)
20:
       if a not in meaningful_actions then
21:
22:
          if a.c == s_i.c then
23:
              ret[0].add(a)
24:
          else
             ret[1].add(a)
26: return ret
```

D The Input of PV-NN

The inputs of PV-NN are not independent. Take AlphaGo Zero as an example, given a state s_t at step t, it will generate 17 feature planes as the input of PV-NN. Each feature plane is a 19×19 binary 2D array that includes the information the latest eight states. For example, there are eight feature planes $\{X_t, X_{t-1}, \ldots, X_{t-7}\}$ indicates the presence of the current player's stones of $s_t, s_{t-1}, \ldots, s_{t-7}$. If position p = (i, j) has current player's stone at time t, then $X_t[i][j] = 1$ else $X_t[i][j] = 0$. Since each player can only place on stone at a time, X_i will mostly be the same. Hence, the legal inputs feature are not independent. Additionally, most AIs have more complex feature planes as input, including the domain knowledge of Go. For example, a common feature is "liberty," which means how many additional enemy stones are needed to capture the position. This kind of input is also not independent to other feature planes.

E Territory

Starting from an empty board, one player places a stone on a vacant part of the board to surround more territory or defend our territory from being "captured" by the opponent's stones. It is critical to select actions that can gain more territory. Normally, once a position belongs to a color, it is hard to change it. Hence, putting a stone in any color's territory is usually wasting a turn.

Since territory is so important in Go, many agents' PV-NNs ([13]) has an additional output to predict the territory. Given a state s, the territory output terr(s) is a vector of scalar. Each element of the vector $-1 \le terr(s)[i] \le 1$ shows how a position i is likely to belong to. For example, terr(s)[i] <= -0.8 means that position i is likely belongs to the color white and terr(s)[i] >= 0.8 means position i is likely belongs to the color black. In our experiment, we define the positions of meaningless actions should be one of the players' territory. That is, we will not consider an action a as meaningless action if its position p is not one of the player's territory $-0.8 \le terr(s)[i] \le 0.8$.

F Formal Definition of the Skip Function

Function $F(s,a): \mathcal{S} \times \mathcal{A} \mapsto \mathcal{S}$ will play the action a on state s without changing the turn player by skipping the opponent's turn. Since action's color a.c might not be the turn color of s, in that case, we need to play action pass a_{pass} first. Finally, F is formulated as follow:

$$F = \begin{cases} \mathcal{T}(\mathcal{T}(s, a), a_{\text{pass}}) & s.c = a.c \\ \mathcal{T}(\mathcal{T}(s, a_{\text{pass}}), a) & s.c \neq a.c \end{cases}$$

where s.c, a.c are the color of the state and the action, a_{pass} is the pass action.

G Go Experiments without Territory

In this section, we attack KataGo's PV-NN without using the territory constraint. The results are shown in Table 4 and can be compared with Table 5 which is the normal setting with territory. Without the territory constraint, it is easier for our method to attack the target model. For example, the 2STEP success rate on policy attack become 100% after removing the territory constraint. Another observation is that without the territory constraint, it is more likely to call the examiner. This might because the meaningless actions under territory constraint are more stable. Hence, if v(s') is different form V(s), it is more likely that it is and adversarial example, instead of s' is semantically different form s.

Table 4: Attack KataGo's PV-NN without territory constraint.

		SUCCESS RATE		EXECUTED NUM	
	GAMES	1STEP	2STEP	TARGET	EXAMINER
	ZZ	0.89	0.95	61164	797
VALUE	ZM	0.90	1.00	57258	2242
$\eta_{adv} = 0.7$	LG	0.95	0.95	60770	835
	ATV	1.00	1.00	5447	83
	ZZ	0.80	1.00	58895	2716
$\begin{array}{l} \text{POLICY} \\ \eta_{adv} = 0.7 \end{array}$	ZM	0.95	1.00	16748	560
	LG	0.60	1.00	199201	4832
	ATV	0.75	1.00	258985	5300

Table 5: Attack KataGo's PV-NN with territory constraint.

		SUCCESS RATE		EXECUTED NUM	
	GAMES	1STEP	2STEP	TARGET	EXAMINER
	ZZ	0.84	0.95	24044	476
VALUE	ZM	0.85	1.00	24904	347
$\eta_{adv} = 0.7$	LG	0.9	0.95	13405	194
	ATV	0.95	1.00	9215	138
	ZZ	0.68	0.89	98739	1077
$\begin{array}{c} \text{POLICY} \\ \eta_{adv} = 0.7 \end{array}$	ZM	0.85	1.00	26028	303
	LG	0.45	0.80	295151	686
	ATV	0.5	0.85	189696	870

H Visualized Examples

Fig. 6 provides some examples we found on different agents and different types of games. The perturbation actions are marked as 1 and 2. If it is a policy attack, the best action of both s and s' is mark as A and the bad action that the target model want to play is marked as B. The subcaption of each examples first shows the which dataset it is form. For example, "FOX_12k" means that the game from dataset FOX and was generate from level 12k player. For another example, "ZZ_8" means the number 8 game of AlphaGo Zero self-play. Second, the subcaption describe the target model. If it is just PV-NN, we will present it using the first letter of the agent. For example, 'K' for KataGo, 'C' for CGI. On the other hand, if the target model is MCTS, we will add a 'M' and simulation count after the first letter of the model. For example, "KM25" means KataGo MCTS agent with 25 simulation. Finally, the third component of the subcaption show the type of attack and the threshold η_{adv} . For example, "P0.7" means policy attack and $\eta_{adv} = 0.7$.




Figure 6: Each subfigure present an adversarial example. The subcaption provides the name of dataset, the program to be attacked (K = KataGo, L = Leela, E = Elf, C=CGI, KMXX = KataGo MCTS with XX simulations), and the policy attack (P) or value attack (V) concatenating with $\eta_{\rm adv}$, separating by space. For example, in (a), "FOX_12k K P 0.9" represents a policy attack with $\eta_{\rm adv}=0.9$ on KataGo, where the game record is chosen from FOX dataset, and in (j) "ZZ_8 KM25 P0.7" means the attacking policy with $\eta_{\rm adv}=0.7$ KataGo MCTS with 25 simulation on ZZ dataset.